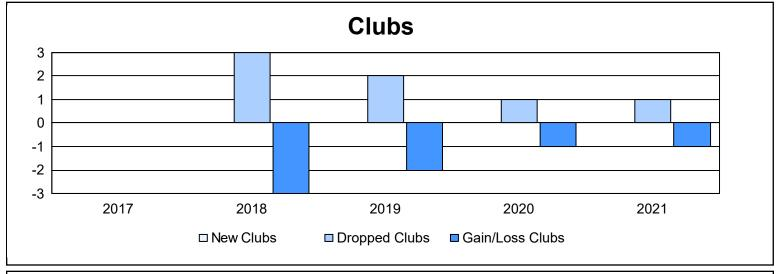
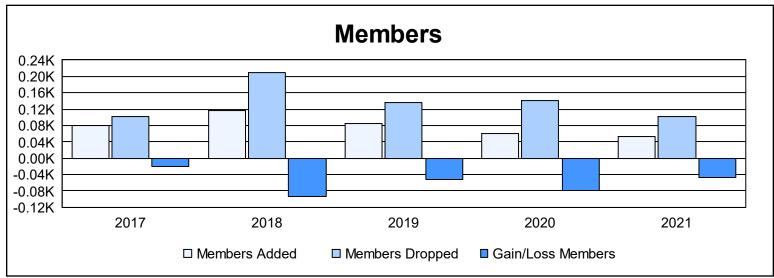
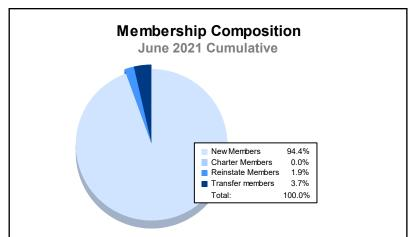
District 14 P

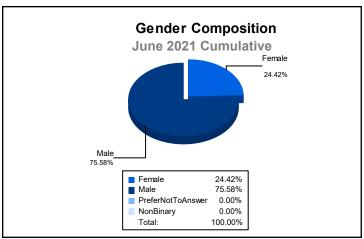
As of June 2021 Cumulative

Year	New Clubs	Dropped Clubs	Gain/ Loss Clubs	New Members	Charter Members	Reinstate Members	Transfer Members	Total Member Added	Total Members Dropped	Gain/ Loss Members
2016-2017	0	0	0	68	0	2	10	80	101	-21
2017-2018	0	3	-3	90	4	8	14	116	210	-94
2018-2019	0	2	-2	66	0	4	15	85	137	-52
2019-2020	0	1	-1	50	0	4	6	60	140	-80
2020-2021	0	1	-1	51	0	1	2	54	101	-47
Average	0	1	-1	65	1	4	9	79	138	-59









MBR0065 Page 2 of 2 9/7/2021 2:59:23AM